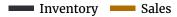
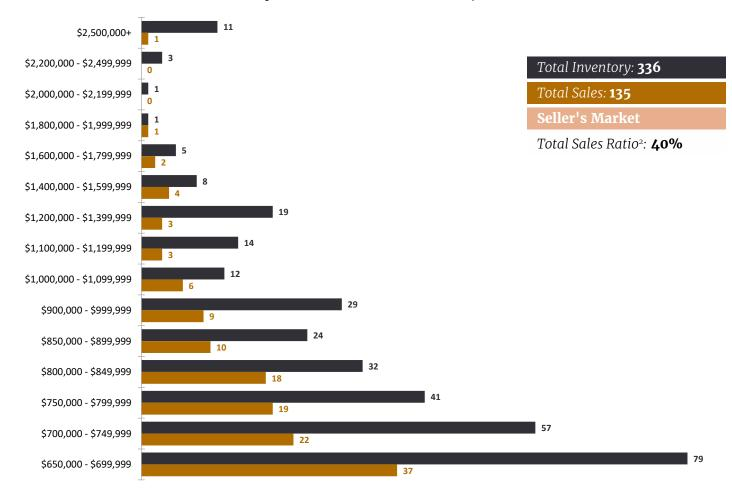


RICHMOND

LUXURY INVENTORY VS. SALES | SEPTEMBER 2022



Luxury Benchmark Price¹: \$650,000

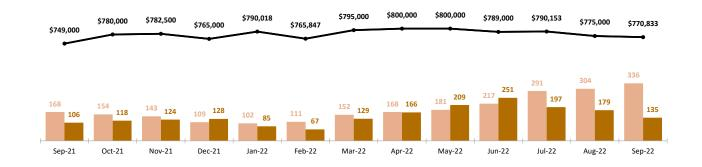


Square Feet ³ -Range-	Price -Median Sold-	Beds -Median Sold-	Baths -Median Sold-	Sold -Total-	Inventory -Total-	Sales Ratio
0 - 2,999	\$715,000	4	3	29	87	33%
3,000 - 3,999	\$755,000	4	4	66	151	44%
4,000 - 4,999	\$794,975	5	5	26	52	50%
5,000 - 5,999	\$1,200,000	5	5	7	24	29%
6,000 - 6,999	\$950,000	6	5	5	10	50%
7,000+	\$1,685,000	6	8	2	12	17%

¹The luxury threshold price is set by The Institute for Luxury Home Marketing. ²Sales Ratio defines market speed and market type: Buyer's < 14.5%; Balanced >= 14.5 to < 20.5%; Seller's >= 20.5% plus. If >100% MLS® data reported previous month's sales exceeded current inventory.

13-MONTH LUXURY MARKET TREND⁴





MEDIAN DATA REVIEW | SEPTEMBER

TOTAL INVENTORY

Sept. 2021 Sept. 2022

168 336

VARIANCE: 100%

SALE PRICE PER SQFT.

Sept. 2021 Sept. 2022

\$208 \$225

VARIANCE: 8%

TOTAL SOLDS

Sept. 2021 Sept. 2022

106 135

VARIANCE: 27%

SALE TO LIST PRICE RATIO

Sept. 2021 Sept. 2022

100.25% 100.02%

VARIANCE: 0%

SALES PRICE

Sept. 2021 Sept. 2022

^{\$}749k ^{\$}771k

VARIANCE: 3%

DAYS ON MARKET

Sept. 2021 Sept. 2022

7 8

VARIANCE: 14%

RICHMOND MARKET SUMMARY | SEPTEMBER 2022

- The Richmond single-family luxury market is a **Seller's Market** with a **40% Sales Ratio**.
- Homes sold for a median of **100.02% of list price** in September 2022.
- The most active price band is \$1,800,000-\$1,999,999, where the sales ratio is 100%.
- The median luxury sales price for single-family homes is \$770,833.
- The median days on market for September 2022 was 8 days, up from 7 in September 2021.